Little GIANT.

VCC-20 SERIES

APPLICATIONS

 Designed for automatic collection and removal of condensate from air conditioning, refrigeration and dehumidification equipment when gravity drainage is not possible or practical. Also, suitable for high efficiency oil and gas-fired condensing furnace and condensing boiler equipment.

FEATURES

- Low profile for limited spaces
- Vertical centrifugal pump design
- Stainless steel motor shaft
- Automatic start, stop and high-level water detection (overflow detection switch)
- 3/8" 0.D. barbed discharge adapter with built-in check valve (installed on the pump)
- 1/4" 0.D. barbed discharge adapter (included in the box)
- Two inlet openings 1-1/8
- Overflow detection float activated switch
- Two 5" overflow detection switch lead wires
- Thermally protected, fan cooled motor
- Intermittent liquid temperature up to 120 °F
- 6 ft, 3-conductor cable with grounded 3-prong plug (115 V and 230 V models)

SERIES SPECIFICATIONS

Item No.	Model	HP	Input	LI-7	Amps	Watts	Discharge Size	Performance GPH (LPH) @ Head				Shut-Off PSI	Cord	Weight (lbs)	
item no.	Model		Voltage		(FLA)	(kW)	Discridige size	1′	5′	10′	20′	Ft.	P31	Cord	weight (lbs)
554200	VCC-20ULS	1/30	115	60	1.5	93	3/8" (9.5 mm) OD Barbed	80 (303.2)	70 (265.3)	45 (170.6)	0 (0)	20 (6.1 m)	8.6	6 (1.8 m)	5.4 (2.5 Kg)
554210	VCC-20ULS	1/30	230	50/60	0.6/0.5	75	3/8" (9.5 mm) OD Barbed	80 (303.2)	70 (265.3)	45 (170.6)	0 (0)	17 (5.2 m)	7.4	6 (1.8 m)	5.4 (2.5 Kg)
Noto: CDU in	Note: CDU is through check value														

Note: GPH is through check valve.



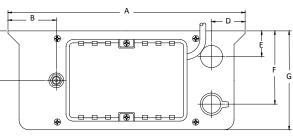
VCC-20 SERIES

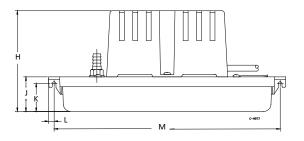
REPLACEMENT PARTS & KITS

Item	Part Number					
Tank	154004					
Impeller	154009					
Volute	154015					
Cover, Motor	154006					
Check Valve	154715					
Switch Pump	950337					
Seal Ring	928006					
Overflow Detection Switch	154714					
Float/Stem	154017					
Adapter, 1/4"	154037					



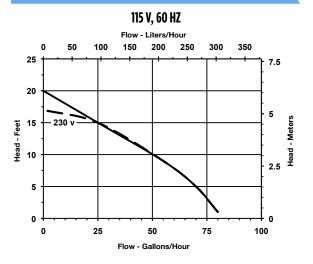
Ċ





А	В	С	D	E	F	G	Н	J	K	L	М
12 (304.8)	2.44 (62)	2.5 (63.5)	1.7 (43.2)	1.3 (33)	3.7 (94)	5 (127)	5.09 (129.3)	1.75 (44.5)	1.42 (36.1)	0.28 (7.1)	11.44 (290.6)

PERFORMANCE DATA



CONSTRUCTION

Motor	1/30 hp
Discharge	3/8" OD barbed
Housing/Tank Cover	ABS
Motor Cover	ABS
Volute	ABS
Tank	ABS
Impeller	Glass filled polypropylene
Check Valve	Acetal

